

Dr. Theo Acheampong

Dr. Musah Khalid

Dr. John Osae-Kwapong

30 November 2020





Disclaimer Policy: The Information presented herein has been compiled from sources we believe to be reliable, but do not hold ourselves responsible for the completeness or accuracy of such sources. This document is for distribution only as may be permitted by law. It is not directed to or intended for distribution to or use by, any person or entity who is a citizen or resident of or located in any locality, state, country or other jurisdiction where such distribution, publication, availability or use would be contrary to law or regulation or would subject iRIS Research to any registration or licensing requirement within such jurisdiction. The information is not intended to be a complete statement or summary of the securities, markets or any such developments referred to in the document. Any opinions expressed in this document may change without notice and may differ or be contrary to opinions expressed by other business areas of iRIS Research Consortium.



Outline

- Project background
- Methodology, selection of household respondents and list of constituencies
- Descriptive findings (summary statistics) of the respondents
- Main findings
 - Findings 1: Assessment of the performance of government and trust in handling key issues
 - Findings 2: Favourability ratings of the main parties and selection of the Vice-Presidential candidates on voter choices
 - Findings 3: Presidential candidate choice, certainty to vote and reasons for voting
- Conclusions and implications for the 2020 elections



Project background



Project background

- This flagship study is to gauge the perception of Ghanaian electorates on core issues that are likely to influence their voter choices in the upcoming 7 December 2020 presidential election.
- Key questions we ask are:
 - 1. Performance rating of the government on addressing education, managing the economy, creating jobs, reducing corruption, improving security, providing infrastructure, and handling of the COVID-19 situation in Ghana.
 - 2. Which presidential candidate can better address the issues in (1).
 - 3. Favourability rating of incumbent President Nana Akufo-Addo of the New Patriotic Party (NPP) and main opposition leader John Dramani Mahama of the National Democratic Congress (NDC).
 - 4. Influence of the selection of the running mate.
 - 5. Reason for voting for a chosen presidential candidate.



Methodology and selection of household respondents



The sample constituencies and sampling framework are based on a rigorous statistical framework that iRIS Research has developed internally following several iterations

Safe/Solid	A constituency is not competitive, and one party has a clear and significant advantage: The average weighted winning margin is greater or equal to 28 percentage points.
Likely	One party has an advantage in the constituency, but an upset is possible: The average weighted winning margin is greater than 12 percentage points but less or equal to 27 percentage points.
Lean	The constituency is competitive, but one party has a slight edge: The average weighted winning margin is greater than 4 percentage points but less or equal to 12 percentage points.
Toss-up	These are the most competitive constituencies in which any of the two dominant parties have an equal chance of winning: The average weighted winning margin is less or equal to 4 percentage points. This is within the standard error of the data.



We identified 73 of such lean and toss-up constituencies, out of which we polled from 36 of them (14 toss-up, 12 lean NDC and 10 lean NPP)

Region	Safe	Safe	Likely	Likely	Lean	Lean	Toss-up	Total	∑ (Lean +	% Regional Total
	NDC	NPP	NDC	NPP	NDC	NPP			Toss up)	(Lean + Toss up)
Ashanti	1	36	1	5	2	2	0	47	4	9%
Ahafo	0	0	0	3	1	2	0	6	3	50%
Bono	0	3	1	3	1	2	2	12	5	42%
Bono East	2	0	5	0	1	2	1	11	4	36%
Central	1	4	2	3	2	6	5	23	13	57%
Eastern	3	12	2	10	2	4	0	33	6	18%
Greater Accra	6	5	4	8	6	2	3	34	11	32%
North East	2	0	2	0	1	1	0	6	2	33%
Northern	7	0	2	1	3	3	2	18	8	44%
Oti	7	0	1	0	0	0	0	8	0	0%
Savannah	3	0	3	0	1	0	0	7	1	14%
Upper East	8	0	4	0	3	0	0	15	3	20%
Upper West	7	0	1	0	1	2	0	11	3	27%
Volta	18	0	0	0	0	0	0	18	0	0%
Western	0	6	1	1	5	3	1	17	9	53%
Western North	5	0	3	0	0	1	0	9	1	11%
Total	70	66	32	34	29	30	14	275	73	27%

© 2020 iRIS Research



List of sampled toss-up constituencies

Region	District	Constituency	Town/Village/Capital/Electoral Areas	iRIS Research Rating
Bono	Banda	Banda	Banda Ahenkro	Toss-up
Bono	Tain	Tain	Nsawkaw	Toss-up
Bono East	Nkoranza South Municipal	Nkoranza South	Nkoranza	Toss-up
Central	Agona East	Agona East	Nsaba	Toss-up
Central	Awutu Senya West	Awutu-Senya West	Awutu Breku	Toss-up
Central	Cape Coast Metro	Cape Coast North	Cape Coast	Toss-up
Central	Effutu Municipal	Effutu	Winneba	Toss-up
Central	Gomoa East	Gomoa East	Potsin	Toss-up
Greater Accra	Ablekuma Central Municipal	Ablekuma Central	Abossey Okai, Nmenmeete, Mataheko, Gbortsui, Mambrouk, Adwenbu, Laterbiokorshie	Toss-up
Greater Accra	Korle Klottey Municipal	Korle Klottey	Osu Doku, Ringway Estate, Kinkawe, Osu Alata, Asylum Down, North Adabraka, Tudu, Odorna/Sahara, Official Town	Toss-up
Greater Accra	Krowor Municipal	Krowor	Adogon, Baatsonaa, Martey Tsuru, Adjorman, Regimanuel Estate (East Airport), Okpoi Gonno	Toss-up
Northern	Gushegu Municipal	Gushegu	Gushiegu	Toss-up
Northern	Tolon	Tolon	Tolon	Toss-up
Western	Jomoro Municipal	Jomoro	Half Assini	Toss-up



List of sampled lean NDC and lean NPP constituencies

Region	District	Constituency	Town/Village/Capital/Electoral Areas	iRIS Research Rating
Ashanti	Kumasi Metropolitan	Asawase	Kumasi	Lean NDC
Bono East	Techiman Municipal	Techiman South	Techiman, Tanoso, New Techiman, Kenten, Nusta, Mangoase, Oforikrom	Lean NDC
Central	Mfantsiman Municipal	Mfansteman	Saltpond/Biriwa/Anomabo/Mankessim/Yamoransa	Lean NDC
Eastern	Asuogyaman	Asuogyaman	Atimpoku	Lean NDC
Greater Accra	Accra Metropolitan	Ablekuma South	Korle Gonno, Korlebu, Chorkor, Mamprobi, New Mamprobi	Lean NDC
Greater Accra	La Dade-Kotopon Municipal	Dadekotopon	Labadi, Ako Adjei, Mantiase/Tse Ado, Adobetor, Labone, Cantonments, Burma Camp, East Cantonments, Airport	Lean NDC
Greater Accra	Ledzokuku Municipal	Ledzokuku	Akromadeokpo,Okesekor, Aborle-Bu, Sutsurunor, Agblesan, Tsuibleoo, Teshie Nungua Estates	Lean NDC
North Eastern	East Mamprusi Municipal	Nalerigu/Gambaga	Nalerigu	Lean NDC
Northern	Nanumba South	Wulensi	Wulensi	Lean NDC
Upper East	Bawku Municipal	Bawku Central	Bawku	Lean NDC
Western	Ellembele	Ellembele	Nkroful	Lean NDC
Western	Prestea/Huni Valley Municipal	Pretea-Huni Valley	Bogoso	Lean NDC
Ahafo	Asunafo South	Asunafo South	Kukuom, Abuom, Dantano, Asarekrom,Kokooso	Lean NPP
Ashanti	Ahafo Ano North	Ahafo Ano North	Tepa, Ankaasem Mamfo, Abonsuaso, Anyinasuso	Lean NPP
Bono	Dormaa Central Municipal	Dormaa Central	Dormaa Ahenkro	Lean NPP
Bono East	Techiman North	Techiman North	Tuobodom, Offuman, Aworowa, Krobo, Buoyem	Lean NPP
Central	Abura Asebu Kwamankese	Abura-Asebu-Kwamankese	Abura-Dunkwa	Lean NPP
Central	Asikuma Odoben Brakwa	Asikuma/Odoben/Brakwa	Asikuma	Lean NPP
Eastern	Kwaebibirem Municipal	Akwatia	Akwatia	Lean NPP
Greater Accra	Ga West Municipal	Bortianor-Ngleshie- Amanfro	Ngleshie Amanfrom	Lean NPP
Western	Shama	Shama	Shama	Lean NPP
Western North	Bibiani Anhwiaso Bekwai Municipal	Bibiani-Anhwiaso-Bekwai	Bibiani	Lean NPP

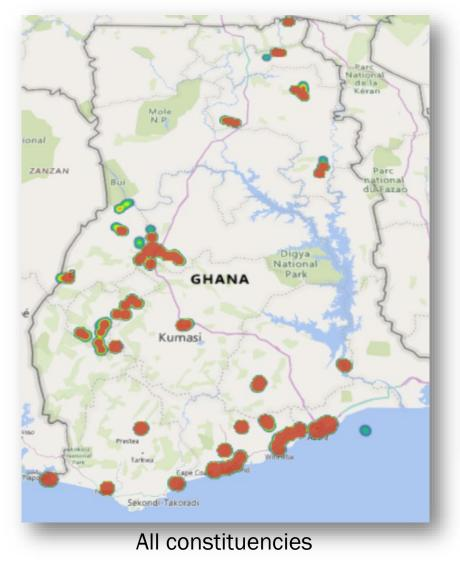


Methodology and selection of household respondents

- Face to face interviews were conducted in the selected constituencies.
- We surveyed 7 electoral areas (communities) in each constituency.
- We randomly conducted an average of 10 interviews in each of these communities. This comprised of not more than 2 respondents per household, and must be over 18 years and also registered to vote in the upcoming elections.
- Interviews were conducted in the language of the respondent's choice. These included English, Akan, Ewe, Ga, Dagbani and Dagaare, among others.
- A total of 2,640 (margin of error of ±2 percentage points at a 95% confidence level) potential voters were interviewed.
- Interviews were conducted between October 28 and November 12, 2020.
- We weighted the survey responses by age, gender and region, using publicly available data from the Electoral Commission's 2020 voters register.



Heat maps of sampled respondents in the 36 constituencies based on GPS coordinates – '30,000 ft' view and a more granular '2000 ft' view





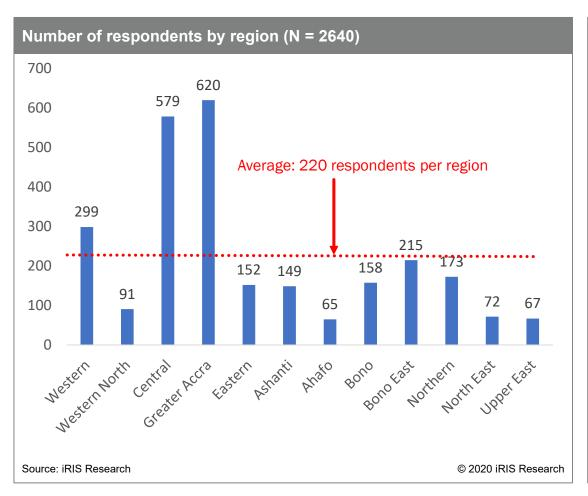
Greater Accra

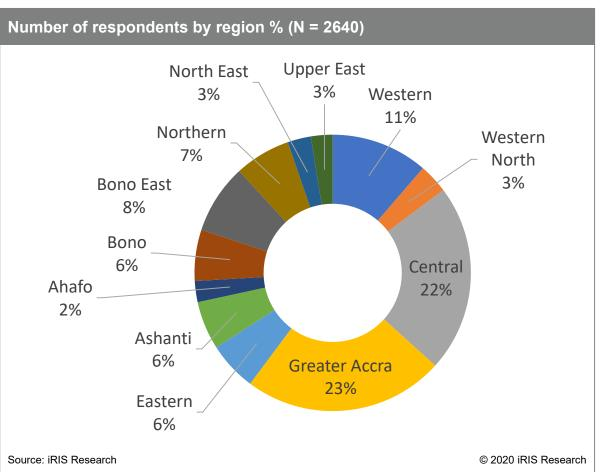


Descriptive findings (summary statistics) of the respondents



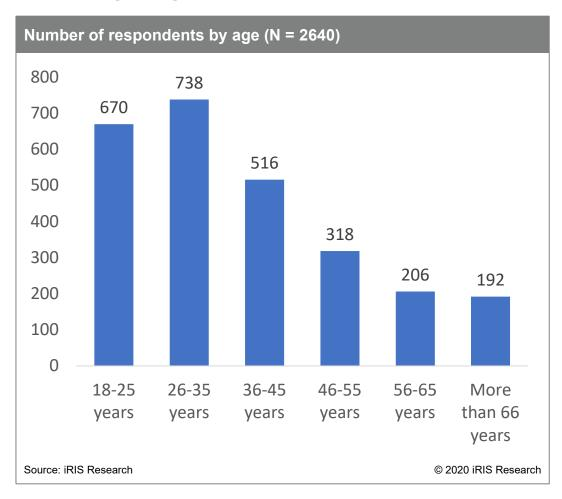
An average of 220 respondents per region were sampled with the highest number being in Central, Greater Accra and Western Regions, reflecting the highest number of toss-ups and lean constituencies in the sample

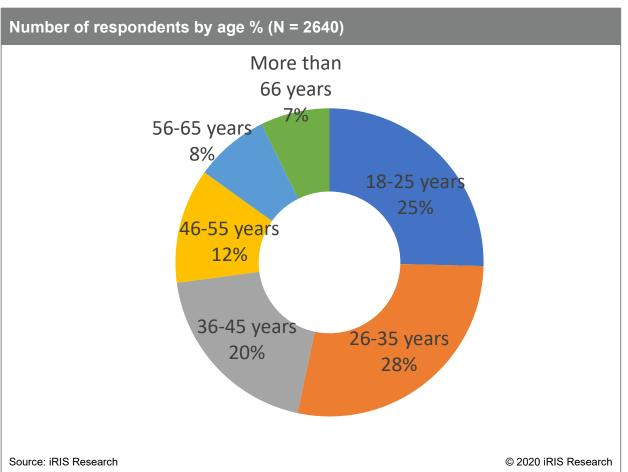






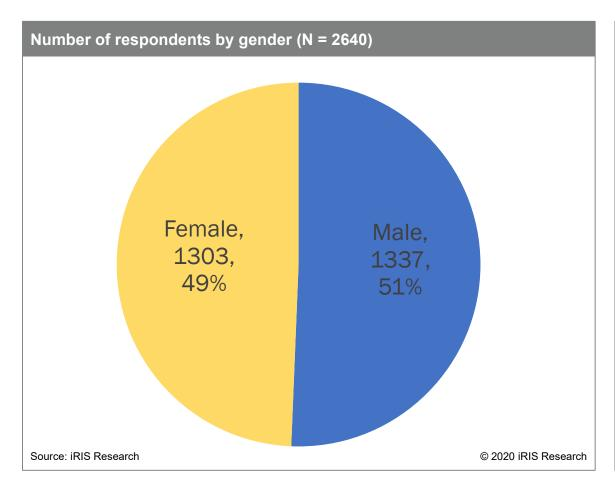
The age profile of the respondents shows a combined 53.4% between 18-35 years; this is consistent with the national level population profiles published by the Ghana Statistical Service (GSS)

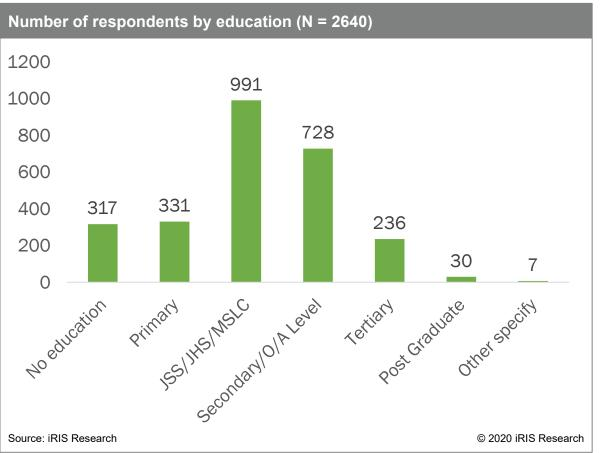






The sample comprised males (51%) and females (49%) in terms of gender; also, most of the respondents (38%) had at least a JSS/JHS or Middle School Leaving Certificate







Findings 1: Assessment of the performance of government and trust in handling key issues



The incumbent government scores very high marks (more than 60% good and very good) in education and the management of COVID-19 pandemic, while scoring relatively low on the economy, security and addressing corruption

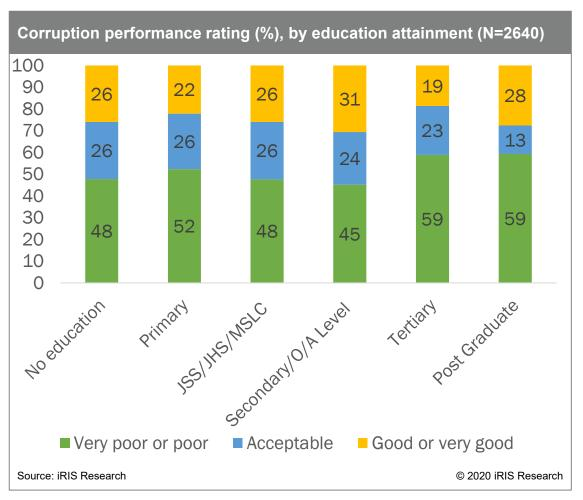
Government performance rating (N = 2640 respondents)	Education	Economy	Jobs	Corruption	Security	Infrastructure	COVID-19
Very Poor	5.07%	10.8%	6.27%	15.13%	13.05%	9.78%	2.45%
Poor	13.13%	32.1%	30.22%	33.43%	32.50%	28.05%	7.31%
Acceptable	17.90%	24.8%	25.13%	25.20%	20.95%	25.97%	13.49%
Good	34.67%	21.5%	23.82%	18.25%	24.06%	24.67%	33.40%
Very Good	29.23%	10.8%	14.56%	7.99%	9.44%	11.53%	43.35%
Total	100.00%	100.00%	100.00%	100.00%	100.00%	100.00%	100.00%
Sum of good or very good	63.90%	32.28%	38.38%	26.24%	33.50%	36.20%	76.75%
Acceptable	17.90%	24.83%	25.13%	25.20%	20.95%	25.97%	13.49%
Sum of poor or very poor	18.20%	42.89%	36.49%	48.56%	45.55%	37.83%	9.76%

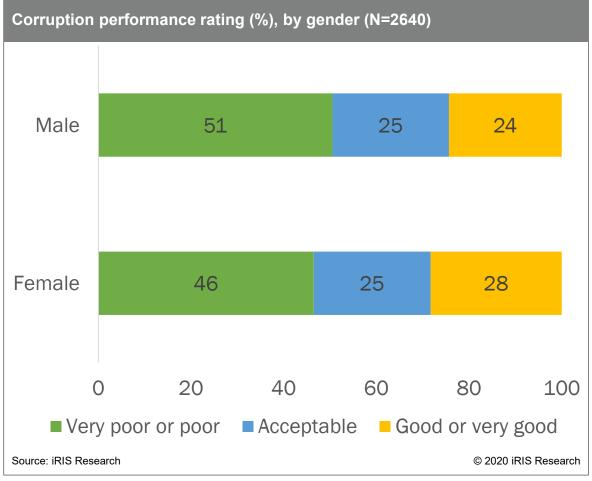
Note: Responses are statistically weighted; yellow highlight shows major difference and blue highlight indicates no major difference - that is, a 'wash'.

Respondents were asked: How do you rate the performance of the government on education, economy, jobs, corruption, security, infrastructure and COVID-19 management?



Respondents with tertiary education or higher, rated government's performance on corruption as poor or very poor relative to those with secondary education and below. Men are also more likely to rate corruption performance as poor or very poor relative to women.





Corruption awareness has increased in recent years despite not featuring as a top three important problem. Unemployment, education and infrastructure remain the topmost concern for the Ghanaian voter

	Most Important Problems – 1 st Choice							
Year	Problem 1	Problem 2	Problem 3					
2002	Unemployment	Poverty	Economy					
2005	Unemployment	Education	Economy					
2008	Unemployment	Poverty	Economy					
2012	Unemployment	Education	Health					
2014	Economy	Unemployment	Education					
2017	Unemployment	Infrastructure	Education					
2019	Infrastructure	Unemployment	Education					

Source: Afrobarometer Survey, R2 to R8. Respondents were asked "In your opinion, what are the most important problems facing this country that government should address?"

Year	Corruption Ranking - Afrobarometer		Corruption Ranking - NCCE
2002		16/26	-
2004		-	9/12
2005		16/29	-
2008		14/32	8/10
2012		12/33	7/14
2014		9/32	-
2016		-	7/16
2017		5/29	-
2019		7/28	-
2020		-	11/20



Overall, citizens trust incumbent President Nana Akufo-Addo to better address issues on education, the economy, jobs, corruption, security, infrastructure and COVID-19 than the main opposition candidate John Dramani Mahama, except for infrastructure delivery

Presidential candidate that can better address issues (N = 2640 respondents)	Education	Economy	Jobs	Corruption	Security	Infrastructure	COVID-19
John Dramani Mahama	36.25%	39.32%	36.55%	36.39%	38.31%	47.91%	26.04%
Nana Akufo-Addo	57.82%	52.21%	54.74%	50.63%	52.19%	46.08%	68.52%
Others	5.92%	8.47%	8.71%	12.97%	9.51%	6.02%	5.45%
Difference between Akufo-Addo and John Mahama	21.57%	12.89%	18.19%	14.24%	13.88%	-1.83%	42.48%

Note: Responses are statistically weighted

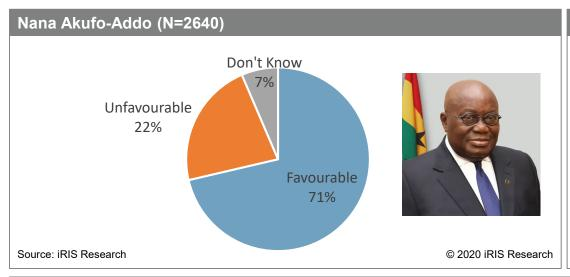
Respondents were asked: Which presidential candidate can better address issues on education, economy, jobs, corruption, security, infrastructure and COVID-19 management?

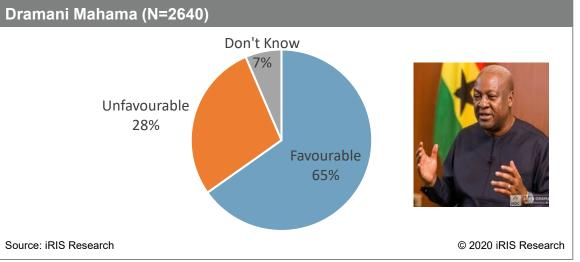



Findings 2: Favourability ratings of the main parties and selection of the Vice-Presidential candidates on voter choices



Incumbent President Nana Akufo-Addo has a 12-percentage point net favourability rating over main opposition candidate John Dramani Mahama



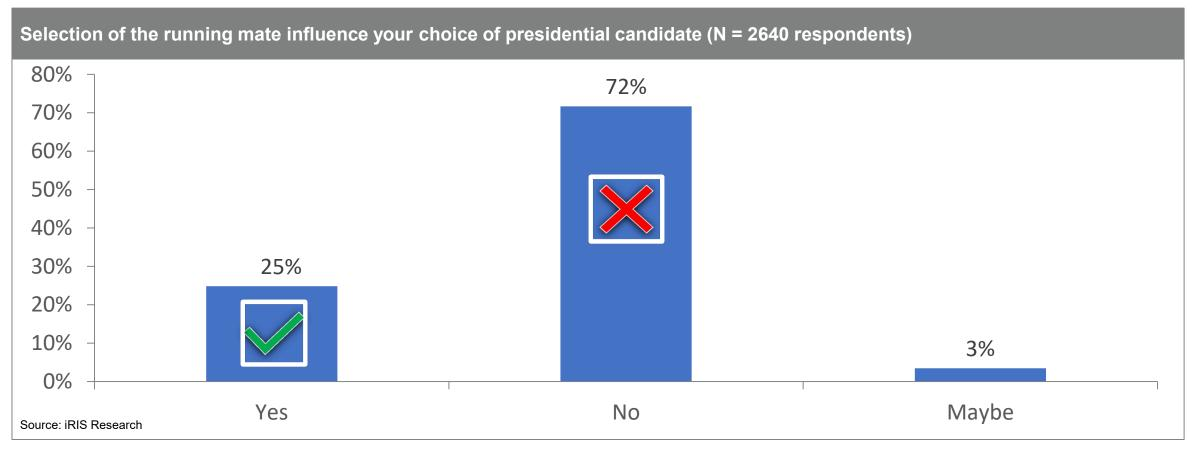




Respondents were asked: What is your opinion of Nana Akufo-Addo? What is your opinion of John Dramani Mahama?



Seven (7) out of ten (10) respondents indicated that the running mate would not influence their choice of the presidential candidate

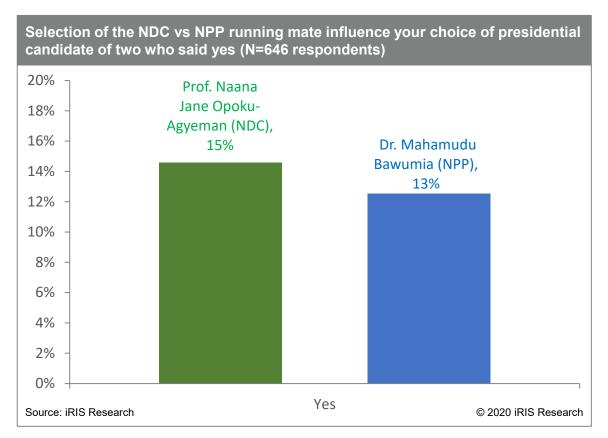


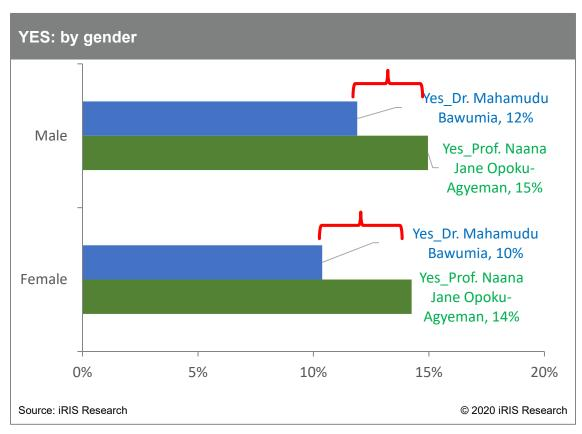
Note: Responses are statistically weighted

Respondents were asked: Would the selection of the running mate influence your choice of the presidential candidate you would vote for?



More of the 25% who indicated yes to choice of running mate show preference for Prof. Naana Jane Opoku-Agyeman of the NDC; this also holds true by gender





Note: Responses are statistically weighted

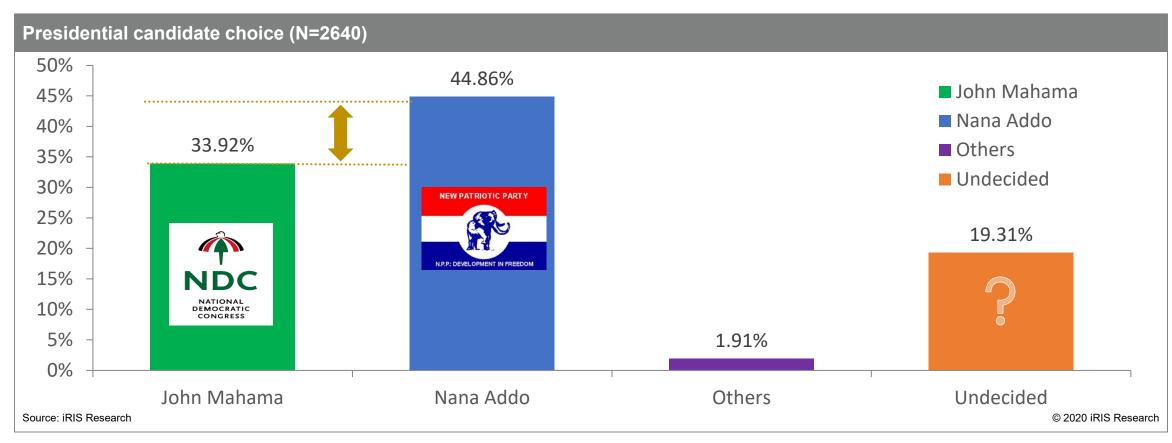
Respondents were asked: Would the selection of Dr Mahamudu Bawumia as the NPP's running mate influence your vote for the NPP? Would the selection of Prof. Naana Jane Opoku-Agyeman as the NDC's running mate influence your vote for the NDC?



Findings 3: Presidential candidate choice, certainty to vote and reasons for voting



Despite the NPP's 11-percentage point advantage, the 19% undecideds signals that there is a bit more work to be done by both parties especially in Ghana's swing constituencies to guarantee a first-round victory

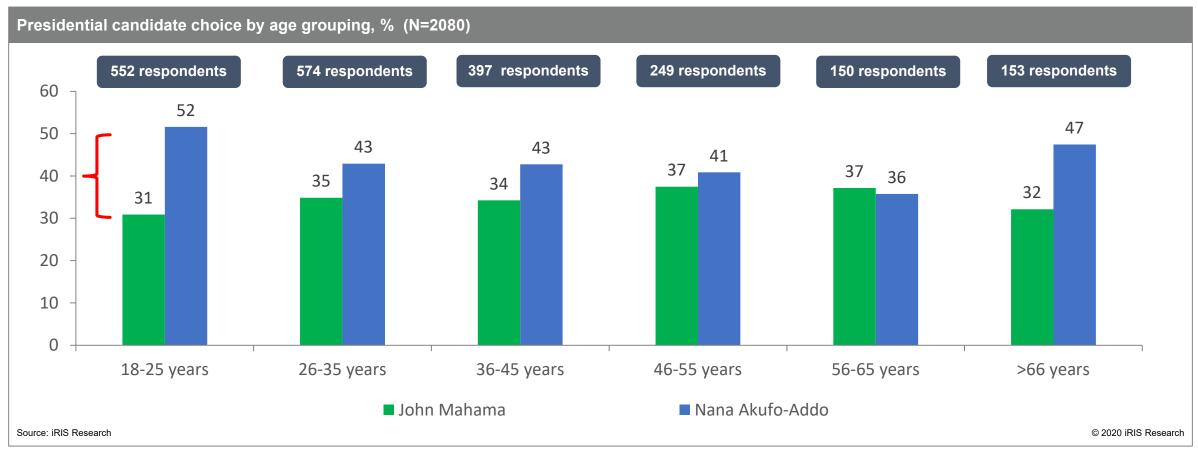


Note: Responses are statistically weighted

Respondents were asked: If elections were held tomorrow which presidential candidate do you intend to vote for?



Incumbent President Nana Akufo-Addo is favoured to be voted for by all age groupings in the sample except for the 56-65-year category who indicated a preference for John Dramani Mahama

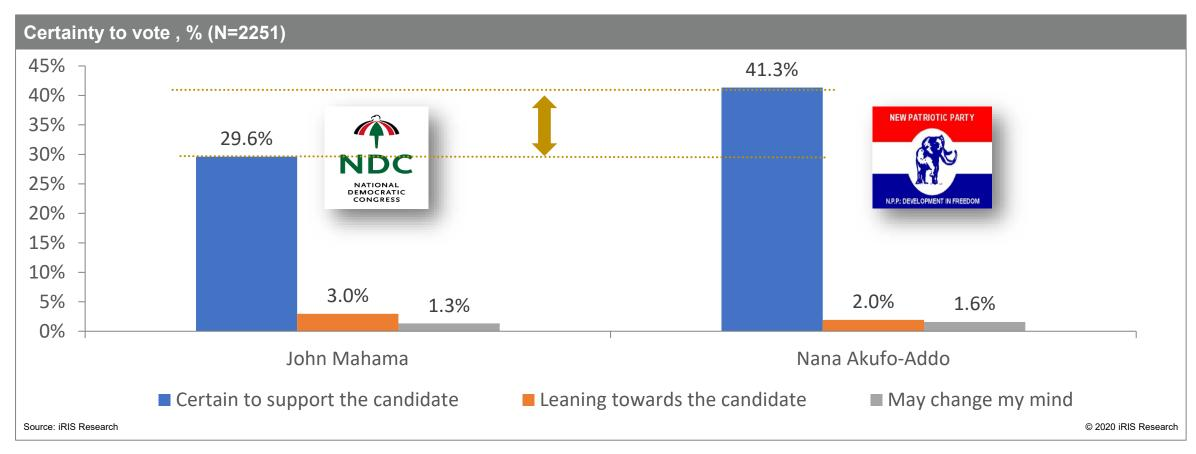


Note: Responses are statistically weighted; does not include other third parties and undecided voters.

Respondents were asked: If elections were held tomorrow which presidential candidate do you intend to vote for? (by age group)



Respondents clearly indicated much more certainty (11-percentage point gap) to support incumbent President Nana Akufo-Addo than do with main opposition leader John Dramani Mahama

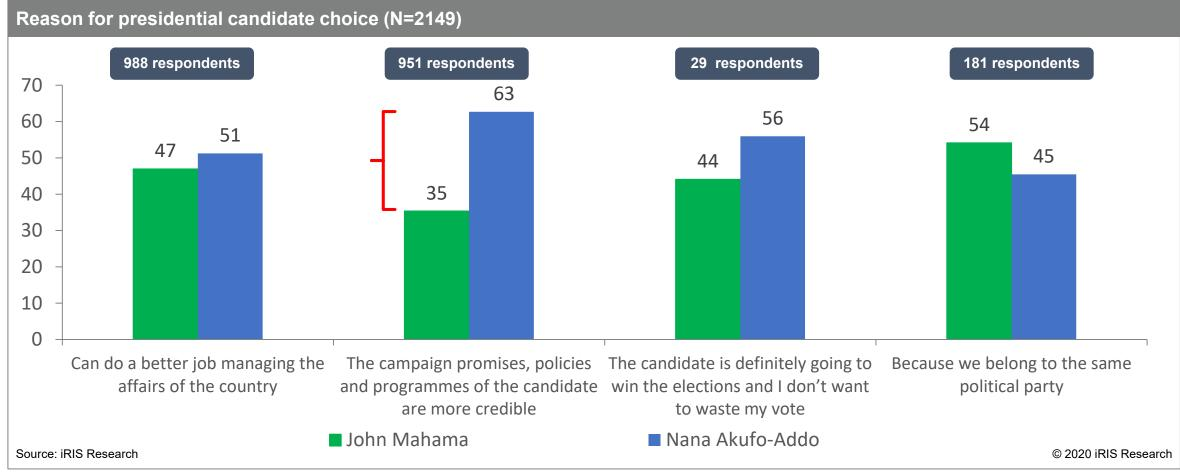


Note: Responses are statistically weighted

Respondents were asked: How certain are you to vote for the candidate?



Incumbent President Nana Akufo-Addo of the NPP is largely trusted to do a better job managing the economy and has credible campaign promises while some respondents would vote for John Dramani Mahama because they belong to the same party



Note: Responses are statistically weighted; does not include other third parties and undecided voters.

Respondents were asked: What is the main reason that you are voting for the presidential candidate that you have mentioned?



Conclusions and implications for the 2020 elections



From the iRIS Survey

- 1. The NPP holds an 11-percentage point advantage over the NDC.
- 2. 19.31% of potential voters in these 36 competitive constituencies are undecided
- 3. 1.9% of potential voters will vote for a third party or independent candidate
- 4. Seven (7) out of ten (10) respondents indicated that the choice of the running mate would not influence their presidential candidate choice.
- 5. Incumbent President Nana Akufo-Addo has a 12-percentage point net favourability rating over main opposition candidate John Dramani Mahama.
- 6. The incumbent is trusted to handle key issues than the challenger except for the provision of infrastructure



Observations from other surveys

Metric	2016 Incumbent (John Mahama)	2020 Incumbent (Nana Akufo-Addo
Approval rating trajectory % saying they approve or strongly approve of the job performance of the president	36% (Afrobarometer Round 6, 2014) 48% (CDD-Ghana, pre-election survey, July 2016) 53% (CDD-Ghana, pre-election survey, October 2016)	77% (Afrobarometer Round 7, 2017) 61% (Afrobarometer Round 8, 2019) 70% (CDD-Ghana, pre-election survey, Oct 2020)
Trust trajectory % saying they trust the president trust somewhat/a lot	40% (Afrobarometer Round 6, 2014) 46% (CDD-Ghana, pre-election survey, July 2016) 52% (CDD-Ghana, pre-election survey, October 2016)	71% (Afrobarometer Round 7, 2017) 58% (Afrobarometer Round 8, 2019) 61% (CDD-Ghana, pre-election survey, Oct 2020)
Favorability % saying they have a favorable opinion of the candidate	n/a	71 % (iRIS Research Group, Preelection poll, 2020)



Assessment of incumbent performance on selected issues (% who rate government performance positively)

Indicator	The 2016 Incumbent (Average across surveys)	The 2020 Incumbent (Average across surveys)	Gap (2020 Incumbent over 2016 Incumbent)
Addressing education needs	41%	70%	+29
Managing the economy	34%	48%	+14
Creating jobs	27%	45%	+18
Fighting corruption in government	32%	44%	+12
Infrastructure (building/maintaining roads and bridges)	41%	46%	+5
Security/Reducing crime	45%	49%	+4
Improving basic health services	40%	59%	+19

Avg. positive ratings across a number of surveys

For 2016 incumbent (Afrobarometer 2014(Round 6); CDD-Ghana pre-election survey July and Oct 2016; NCCE Matters of Concern to The Ghanaian Voter 2020)

For 2020 Incumbent (Afrobarometer 2017, 2019 (Round 7 and 8); CDD-Ghana pre-election survey October 2020; NCCE Matters of Concern to The Ghanaian Voter 2020); iRIS Research Group Pre-election Poll 2020)



The Final Takeaway

- 1. The analysis reflects a look back at historical data as well as a snapshot of voter attitudes, intentions, and perceptions captured through various surveys, the last being the iRIS pre-election poll. The data collection for the poll was completed on November 12, 2020.
- 2. This means events and issues that have emerged since November 12, 2020 are not captured in this analysis. It is therefore possible that voter attitudes, intentions and perceptions may have shifted or changed.

Against this backdrop, the overall key points are as follows:

- 1. The electoral landscape is more favourable for the incumbent Nana Akufo-Addo in the lead up to the 2020 election. John Mahama faced a more challenging electoral landscape in the lead up to the 2016 election.
- 2. Voter attitudes, intentions, and perceptions are relatively more positive towards Candidate Nana Akufo Addo than they are towards Candidate John Mahama in 2020.



Contact Us

iRIS Research Consortium

6 Ashur Suites, North Legon

Accra, Ghana, West Africa

Tel: +233 302 98 60 82

Email: <u>info@irisresearchgroup.com</u>

Web: www.irisresearchgroup.com

Disclaimer Policy: The Information presented herein has been compiled from sources we believe to be reliable but do not hold ourselves responsible for the completeness or accuracy of such sources. This document is for distribution only as may be permitted by law. It is not directed to or intended for distribution to or use by, any person or entity who is a citizen or resident of or located in any locality, state, country or other jurisdiction where such distribution, publication, availability or use would be contrary to law or regulation or would subject iRIS Research to any registration or licensing requirement within such jurisdiction. The Information is not intended to be a complete statement or summary of the securities, markets or any such developments referred to in the document. Any opinions expressed in this document may change without notice and may differ or be contrary to opinions expressed by other business areas of iRIS Research Consortium.